

COM-MW TECHNOLOGY

FrequencyDC~12.4GHz, 100W, 50Ω, SMA

Main specifications

Parameters	Min	Typical	Max	Units
Frequency	DC	~	12.4	GHz
VSWR			1.3	

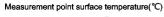
Other parameters

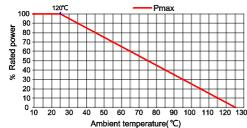
Power	100W Design assurance
Impedance	50Ω
Connector	SMA-Female
Connector mate rial	Stainless steel
Surface	Black
Product shell m aterial	Aluminum
Work Temp.	-40~+85°C Design assurance

Note

When installing the load, it is necessary to consider sufficient heat dissipation space and not install it next to equipment with high heat output.

Power Derating Curve

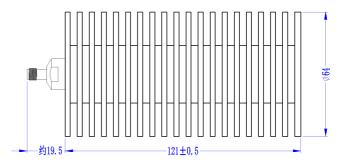




Reference picture



Configuration(mm)





Note: The specifications and performance data contained in this data sheet are based on tests established by CMW.